

nmma.org

ECONOMIC SIGNIFICANCE OF RECREATIONAL BOATING IN

WISCONSIN

CONGRESSIONAL DISTRICT 7

TOTAL ANNUAL

ECONOMIC IMPACT

\$1,097.8 MILLION

Number of Recreational Boats* 134,344 Recreational Boating Industry Businesses 186 8,569 Total Jobs

\$470.3 MILLION Annual Recreational Boating-Related Spending

RECREATIONAL BOATS IN WI-7

TOTAL BOATS*	134,344
REGISTERED BOATS	134,344
Power boats	126,440
PWCs	6,060
Sailboats	1,552
Other Boats	292
HOUSEHOLDS PER BOAT	2.2









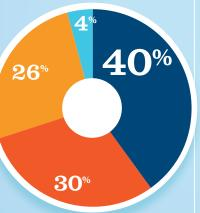


* Total boats are registered boats as reported by states to the USCG.

RECREATIONAL BOATING **CREATES JOBS IN WI-7**

OTAL BOATING JOBS	1,090
Boat Building	48
Motor / Engine Mfgr.	-
Accessory / Supplies Mfgr.	280
Dealers / Wholesalers	324
Boat Services	438





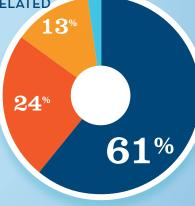
BOAT BUILDING

BOAT SERVICES MOTOR/ENG. MFGR. †

DLRS/WHOLESALERS ACC./SUPPLIES MFGR.

RECREATIONAL BOATING-RELATED **BUSINESSES IN WI-7 TOTAL BUSINESSES** 186 **Boat Building** 3 Motor / Engine Mfgr. Accessory / Supplies Mfgr. 25 Dealers / Wholesalers 45 **Boat Services**





2%

BOAT BUILDING MOTOR/ENG. MFGR. † DIRS/WHOLESALERS

ACC./SUPPLIES MFGR.

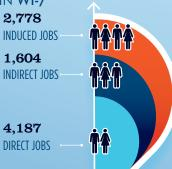
BOAT SERVICES

† 0%

ESTIMATED JOBS IMPACT OF RECREATIONAL BOATING-RELATED SPENDING IN WI-7

EST. TOTAL JOBS	8,569
EST. TOTAL LABOR INCOME	MILLIONS \$353.1
Est. Direct Income	\$141.3
Est. Indirect Income	\$90.2
Est. Induced Income	\$121.6





RECREATIONAL BOATING INDIISTDV SAI ES IN WI-7

INDUSTRY SALES IN	V V I - /
	MILLIONS
Boat Building	\$12.8
Motor / Engine Mfgr.	\$0.0
Accessory / Supplies Mfgr.	\$67.4
TOTAL MFGR. SALES	\$80.2
Dealers / Wholesalers	\$153.6
Boat Services	\$97.6
TOTAL RETAIL & SERVICES SALE	S > \$251.2

BOAT BUILDING

DLRS/WHOLESALERS BOAT SERVICES

MOTOR/ENG. MFGR. ACC./SUPPLIES MFGR.

